
## PHILATELY FUN PACK FOR PARENTS AND KIDS AGES 4-9



Scan the QR code to buy the book:








## **COLOURING PAGES**

Scan the QR code to buy the book:





Scan the QR code to buy the book: **CONNECT THE DOTS** Alexander struggles with straight lines. Could you help him connect the dots neatly? EGYPT




## **DESIGN YOUR OWN STAMP**

Alexander struggles with art. Could you help Alexander design his own stamp? Remember to check out the Parts of the Stamp page in the back matter so you can help him decide which parts to include.

Scan the QR code to buy the book:






**CONNECT WITH PEOPLE YOU LOVE** 

Now that you know almost as much about stamps as Alexander does, it's your turn to delight someone special with a handwritten note. Think of someone whom you wish to express your thanks or love to.






- 1. Print the following page out on card stock.
- 2. Cut out the postcards and paste them back to back.
- 3. Write your sweet message on the left-hand side. If you can, squeeze in a little drawing to add some colour. Remember to sign your name.
- 4. Fill in your special person's address on the right-hand side.
- 5. Stick a stamp onto the box provided on the upper lefthand side. You could also plan a trip to your local post office to pick a stamp yourself (remember to ask about your post office's selection of colourful stamps).
- 6. Post your postcard by slotting it through the letterbox.



ESPANA



WIND WS THE RLD	
Inspired by a true story, Windows to the World by Alice Bianchi-Clark and Chloe Chang is a heart-warming picture book about a boy, his ageing grandfather and the future of their prized stamp collection. Get your copy at major bookshops and online stores!	